
USER MANUAL



Bowls

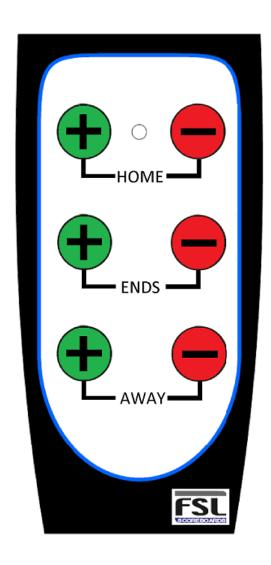
www.fslscoreboards.com

info@fslscoreboards.com +44 (0)28 8676 6131





Minigrip Preview



Bowls Page 2 of 7



1.) Scoreboard on Power Up

- The scoreboard has no power switch and is simply powered on and off at mains supply.
- The scoreboard will take around 20 seconds to start; it is ready when all displays are showing scores
- The last score is saved and will be shown when restarted.

2.) Scoring

Each rink has a designated mini-grip remote containing seven buttons. There are three rows containing two buttons.

2.1) Incrementing

- To increment the "Home" Score on the rink, press the top "+" button, shown by the blue circle
- To increment the "Ends" Score on the rink, press the middle "+" button, shown by the yellow circle
- To increment the "Away" Score on the rink, press the bottom "+" button, shown by the red circle



2.2) Decrementing

- To decrement the "Home" Score on the rink, press the top "-" button, shown by the blue circle
- To decrement the "Ends" Score on the rink, press the middle "-" button, shown by the yellow circle
- To decrement the "Away" Score on the rink, press the bottom "-" button, shown by the red circle



Bowls Page 3 of 7



2.3) Resetting

To reset a value for a rink hold both buttons in the corresponding pair for the configured hold time.

- To reset the "Home" value for a rink hold both the left and right buttons (indicated with the blue circle) on the top row of the remote for that rink for 3 seconds.
- To reset the "Ends" value for a rink hold both the left and right buttons (indicated with the yellow circle) on the middle row of the remote for that rink for 3 seconds.
- To reset the "Away" value for a rink hold both the left and right buttons (indicated with the red circle) on the bottom row of the remote for that rink for 3 seconds.



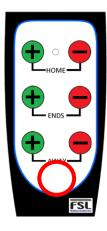
Bowls Page 4 of 7



3.) Configuration

To enter the configuration menu press and hold button 7 on the remote for 5 seconds.

This is an unmarked button as highlighted below



To move through the different setting menus press the ENDS + and - buttons

Brightness.

Brightness >12

The Brightness can be changed by pressing the HOME + and - Buttons - 0 is the lowest setting and 25 is the highest brightness setting.

Font Type

Font Type >Seven Seg

The font that the display uses can be changed by pressing the HOME + and - Buttons - The fonts available are Modern, Seven Seg and Bold

Prod Mode

Prod Mode >Rink

The Production Mode that the display uses can be changed by pressing the HOME + and - Buttons - The modes available are Rink, Away and Totaliser

In Rink the display will operate as a Rink End with Home, Ends and Away displayed In Away the display will operate as an Away Leg with Home and Ends displayed In Total the display will operate as a Totaliser (Not covered in this manual)

Bowls Page 5 of 7



Rink Number

The Rink Number that the display uses can be changed by pressing the HOME + and - Buttons -1 is the lowest setting and 9 is the highest rink number setting.

Group Number

The Group Number that the display uses can be changed by pressing the HOME + and - Buttons -0 is the lowest setting and 15 is the highest rink number setting.

Customer Number

The Customer Number that the display uses can be changed by pressing the HOME + and - Buttons -0 is the lowest setting and 15 is the highest rink number setting.

Factory Reset

To do a factory reset of the unit press and hold the HOME + and - button for 3 seconds This will return the Unit to the Factor Defaults.

Brightness = 12 (This is not implemented until the power is reset)

Font Type = Seven Seg

Prod Mode = Rink

Rink No. = 1

Group No. = 1

Cust No. = 1

Please note that this will also reset the LED display type when the display power is reset. This can be changed by turning the power off to the unit and back on again. You must then wait for the boot message to finish and then press the button on the rear of the display 11 times within 30 seconds.

Bowls Page 6 of 7





FSL SCOREBOARDS LTD SANDHOLES ROAD COOKSTOWN CO TYRONE N. IRELAND BT80 9AR

Bowls Page 7 of 7